Predicting the Markets Chapter 16 Charts: Predicting the Future

Yardeni Research, Inc.


February 25, 2018

Dr. Edward Yardeni Chief Investment Strategist

Mali Quintana

Senior Economist info@yardenibook.com

Please visit our sites at www.yardeni.com blog.yardeni.com

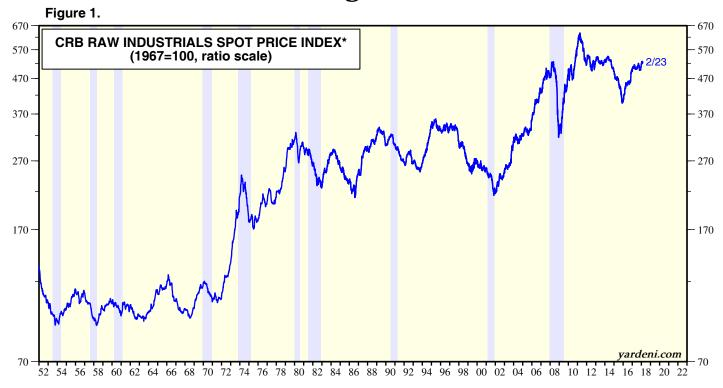


thinking outside the box

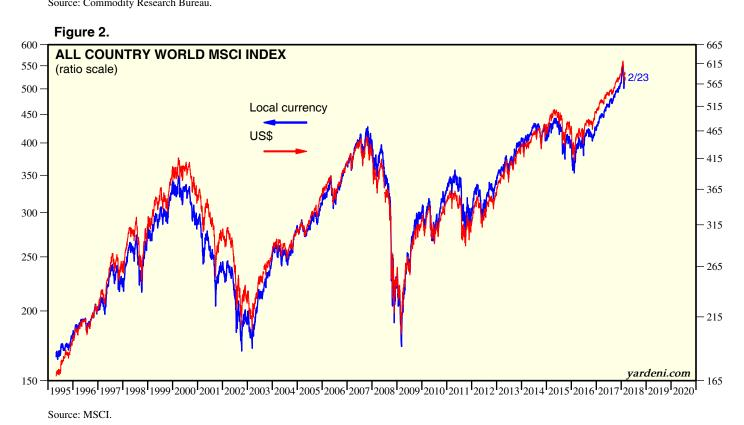
Table Of Contents

Predicting the Future

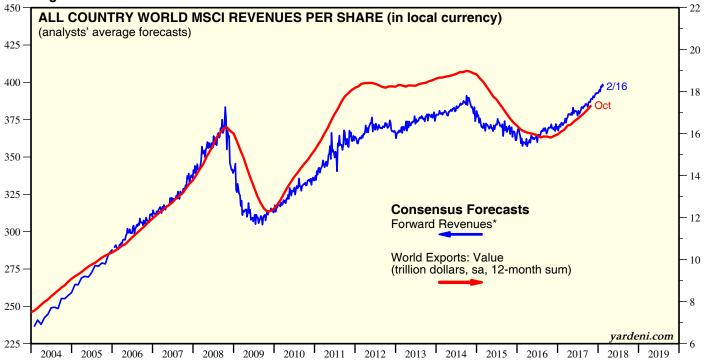
1-23



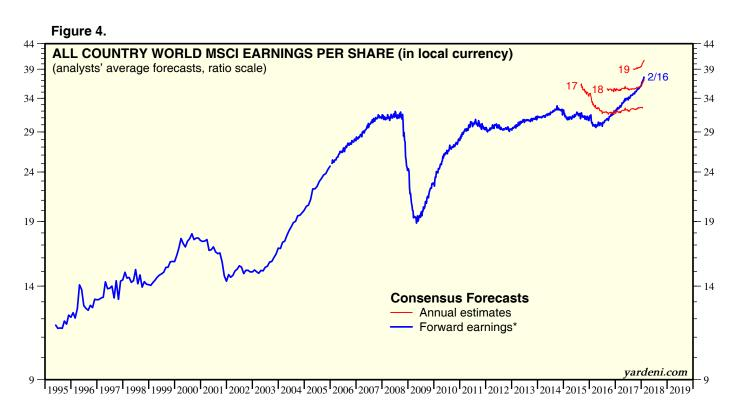
^{*} Weekly from January 9, 1951 to May 26, 1981, then daily. Includes copper scrap, lead scrap, steel scrap, tin, zinc, burlap, cotton, print cloth, wool tops, hides, rosin, rubber, and tallow.
Note: Shaded areas denote recessions according to the National Bureau of Economic Research.
Source: Commodity Research Bureau.



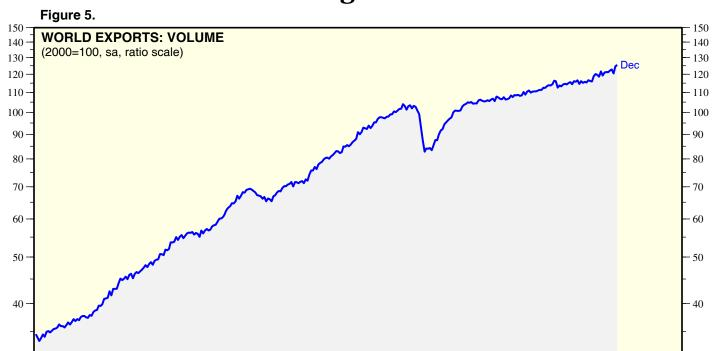




* Time-weighted average of the consensus estimates for current year and next year. Source: Thomson Reuters I/B/E/S and IMF.

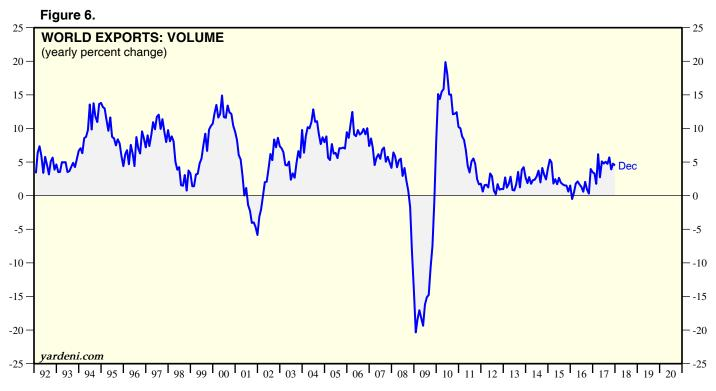


^{*} Time-weighted average of consensus estimates for current year and next year. Monthly through December 2005, then weekly. Source: Thomson Reuters I/B/E/S.



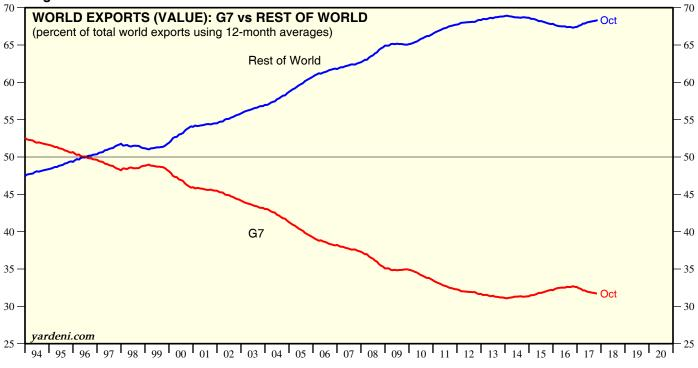
 $\lceil 9_1 \rceil 9_2 \rceil 9_3 \rceil 9_4 \rceil 9_5 \rceil 9_6 \rceil 9_7 \rceil 9_8 \rceil 9_9 \rceil 0_0 \rceil 0_1 \rceil 0_2 \rceil 0_3 \rceil 0_4 \rceil 0_5 \rceil 0_6 \rceil 0_7 \rceil 0_8 \rceil 0_9 \rceil 1_0 \rceil 1_1 \rceil 1_2 \rceil 1_3 \rceil 1_4 \rceil 1_5 \rceil 1_6 \rceil 1_7 \rceil 1_8 \rceil 1_9 \rceil 2_0 \rceil$

Source: CPB Netherlands Bureau for Economic Policy Analysis.

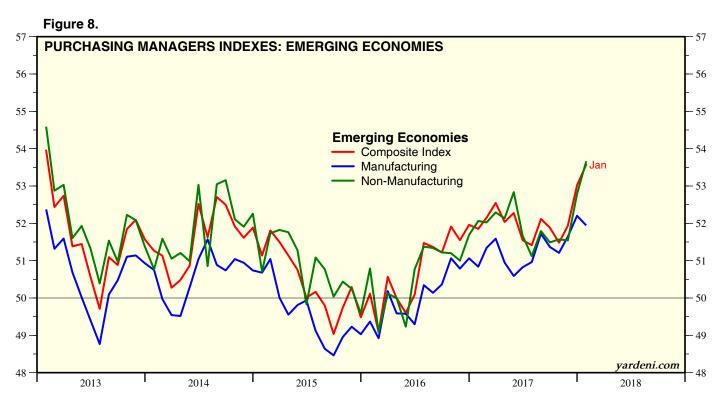


Source: CPB Netherlands Bureau for Economic Policy Analysis.



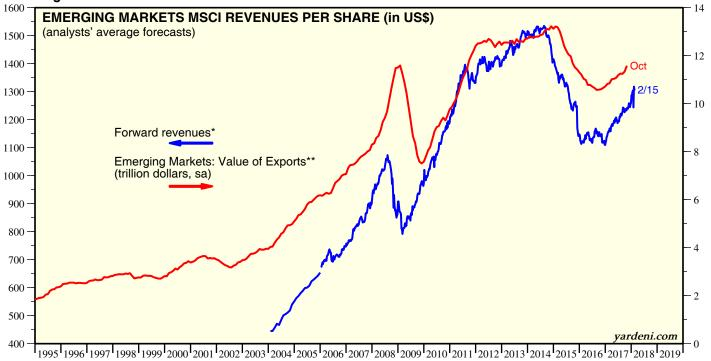


Source: IMF and Haver Analytics.



Source: Markit and Haver Analytics.

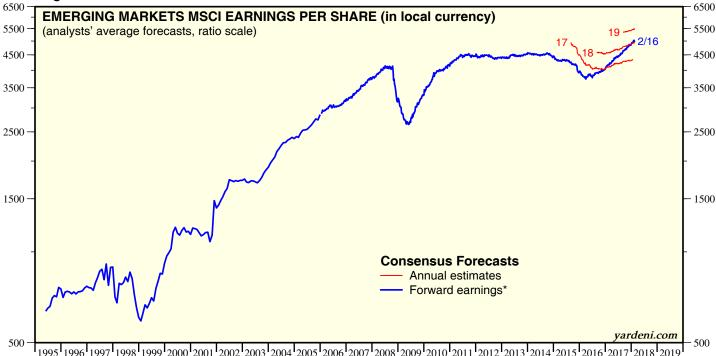




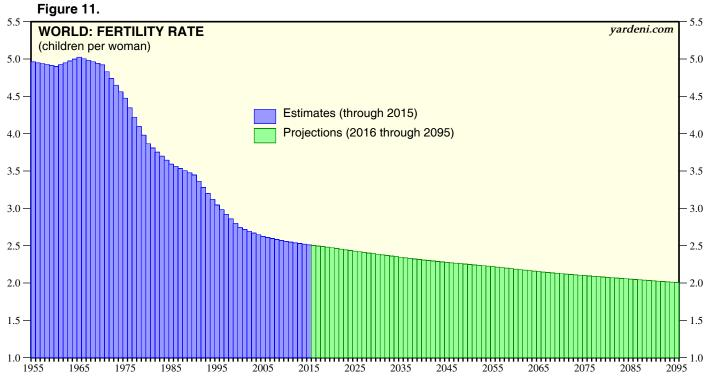
Time-weighted average of the consensus estimates for current year and next year. Value of global exports minus value of G7 exports.

Source: Thomson Reuters I/B/E/S and IMF.

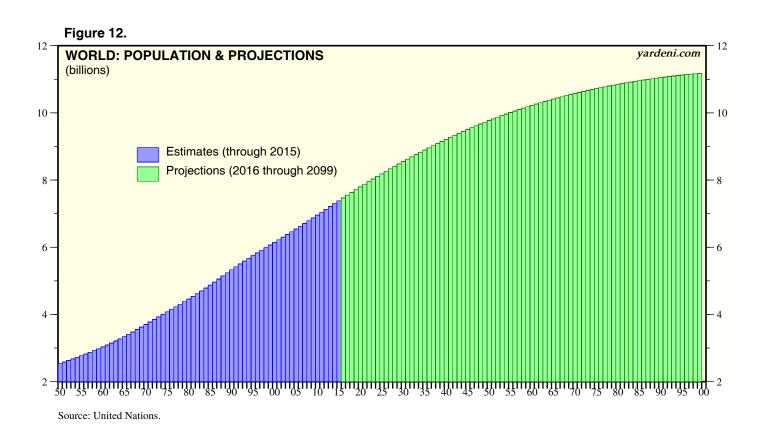




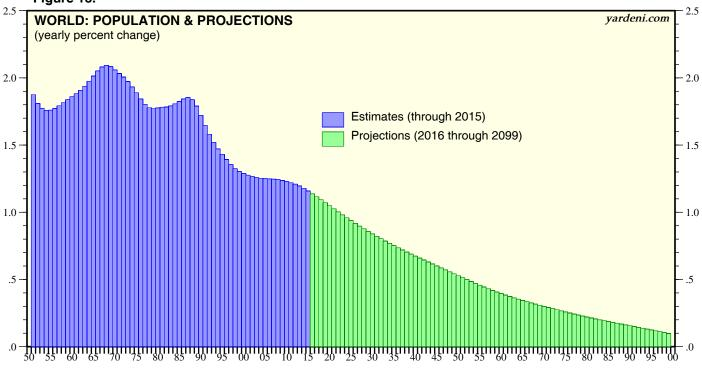
Time-weighted average of consensus estimates for current year and next year. Monthly through December 2005, then weekly. Source: Thomson Reuters I/B/E/S.





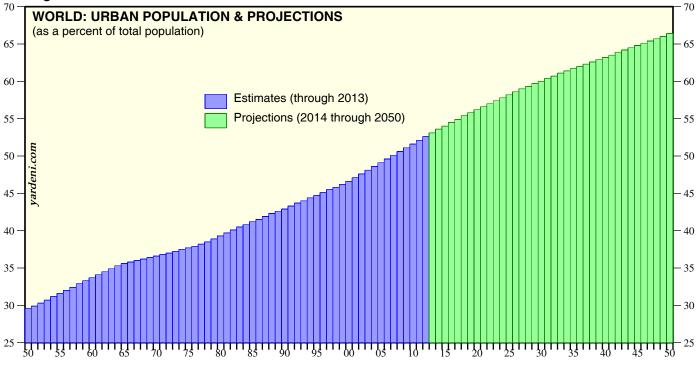




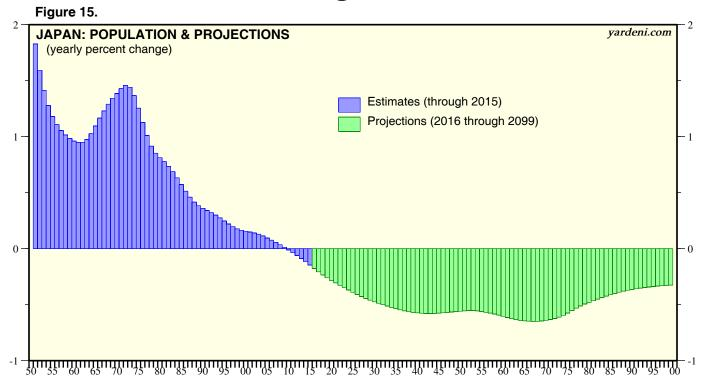


Source: United Nations.

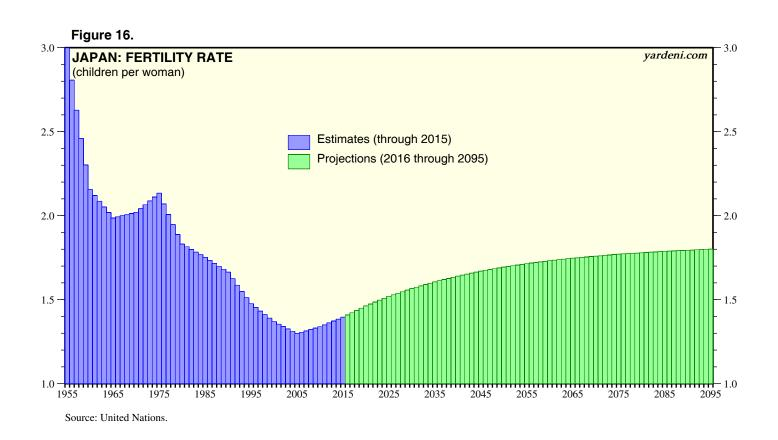
Figure 14.



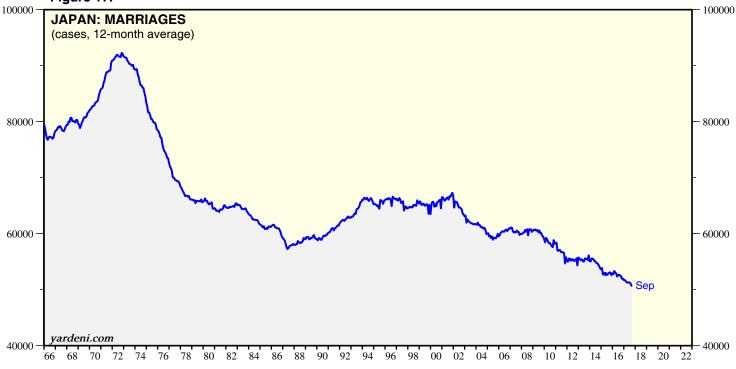
Source: United Nations.



Source: United Nations.

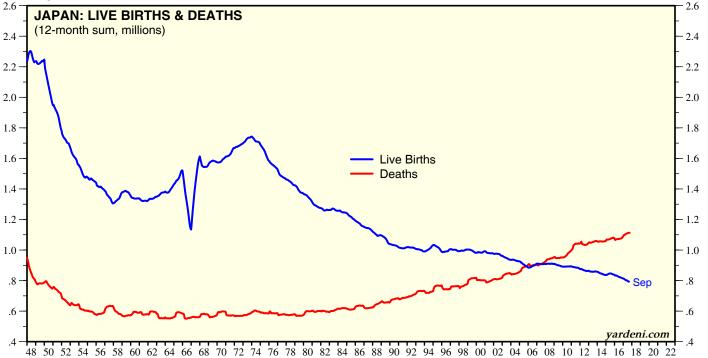




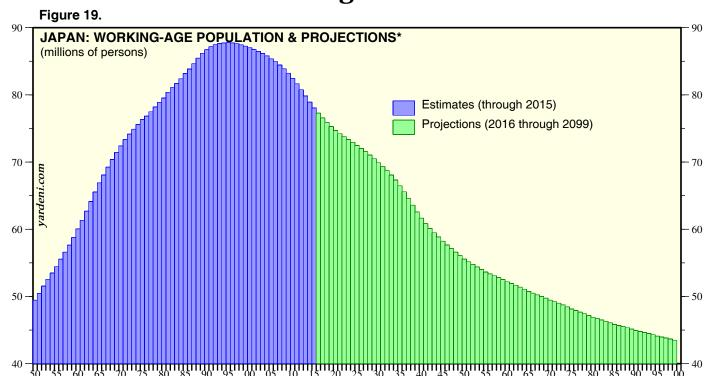


Source: Ministry of Internal Affairs and Communications.

Figure 18.



Source: Ministry of Health, Labor and Welfare.



* Persons 15-64 years old. Source: United Nations.

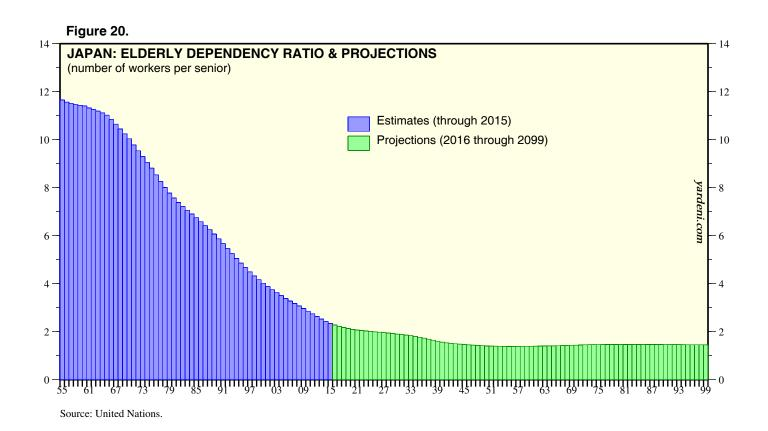


Figure 21. 7.5 7.5 **CHINA: FERTILITY RATE** (children per woman) 7.0 7.0 6.5 Estimates (through 2015) Projections (2016 through 2095) 6.0 6.0 - 5.5 5.5 5.0 OCP 4.5 4.0 3.5 3.5 3.0 TCP - 3.0 - 2.5 2.5

2025

2035

2045

2065

2075

2085

Note: OCP = China officially adopts one-child policy in 1979. TCP = China officially adopts two-child policy in 2016. Source: United Nations.

2015

2005

1995

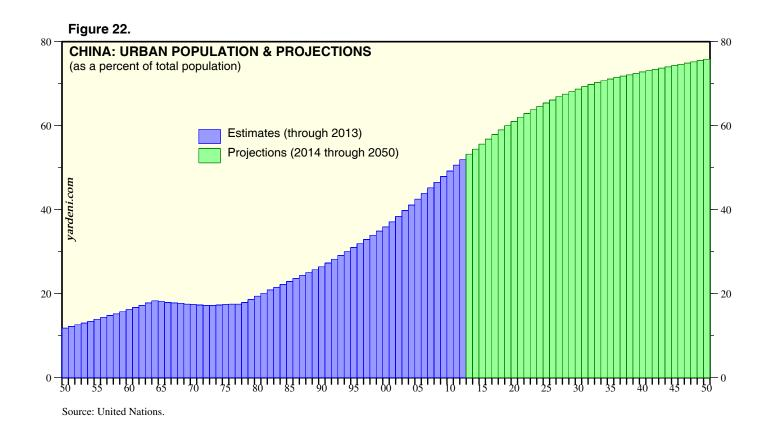
2.0

1.5

1975

1965

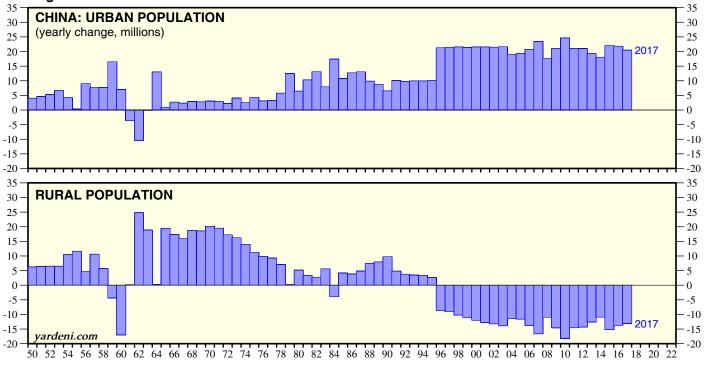
1985



- 2.0

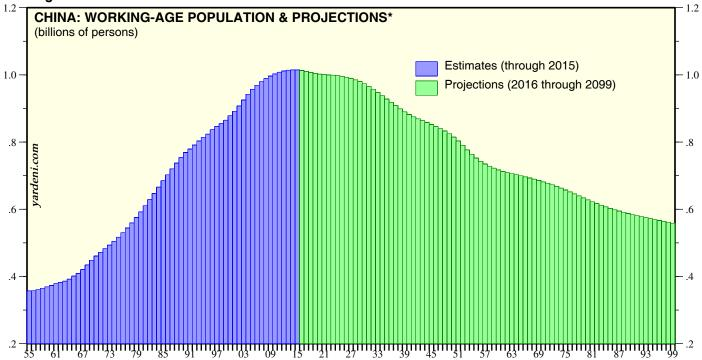
1.5 2095





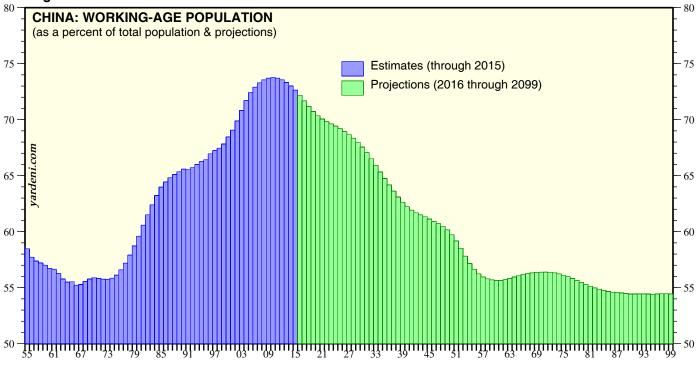
Source: United Nations.

Figure 24.



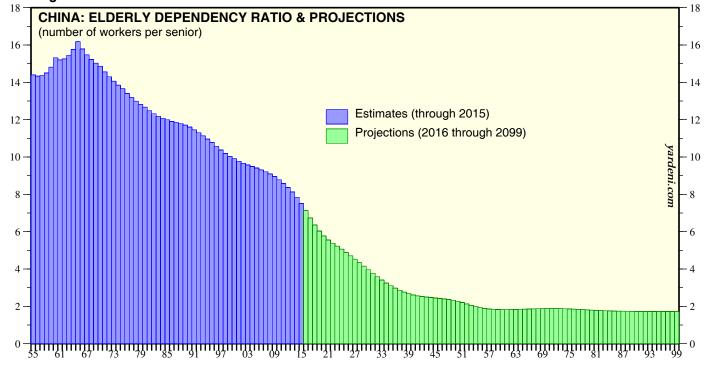
* Persons 15-64 years old. Source: United Nations.



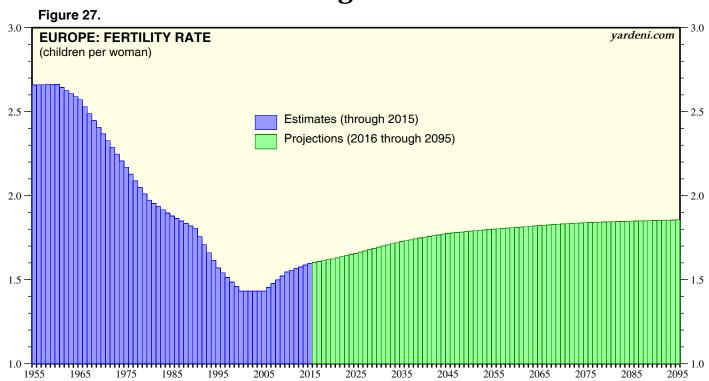


Source: United Nations.

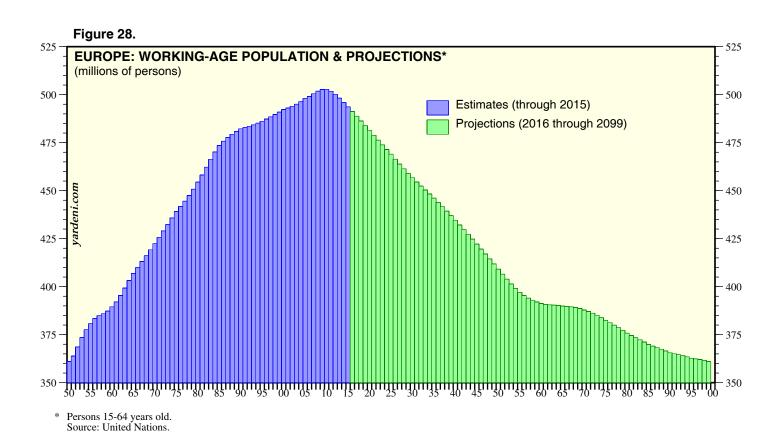


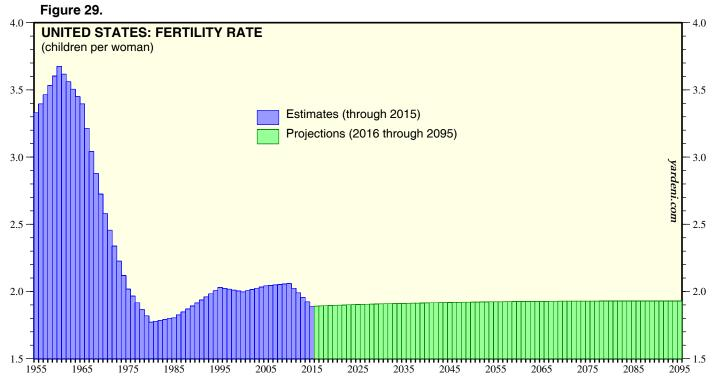


Source: United Nations.

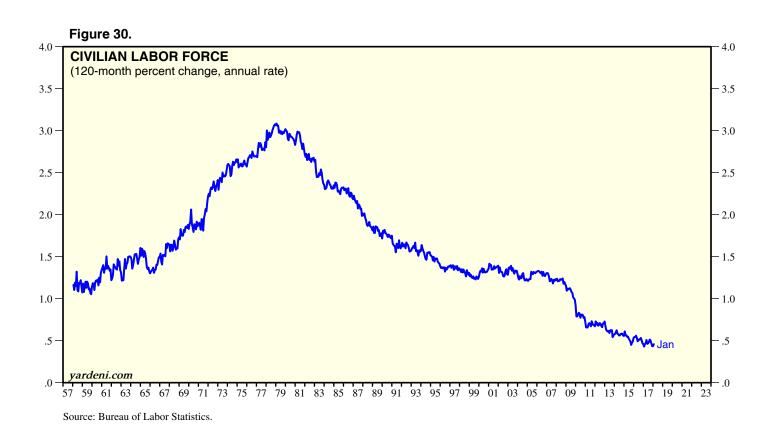




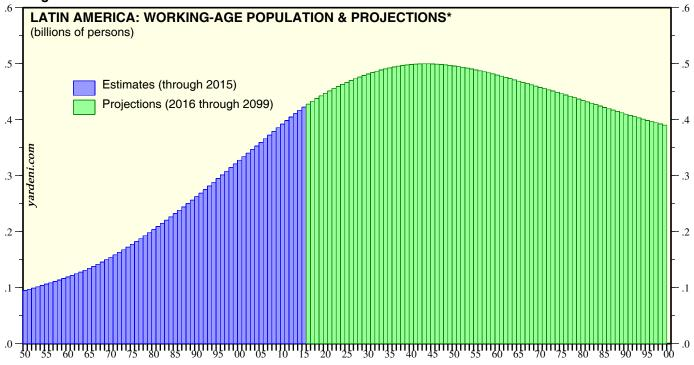




Source: United Nations.

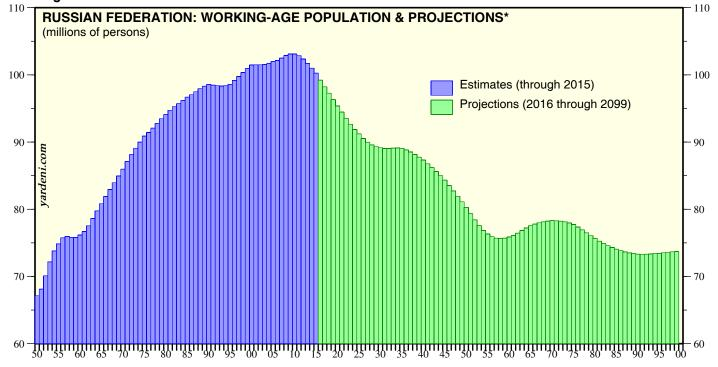






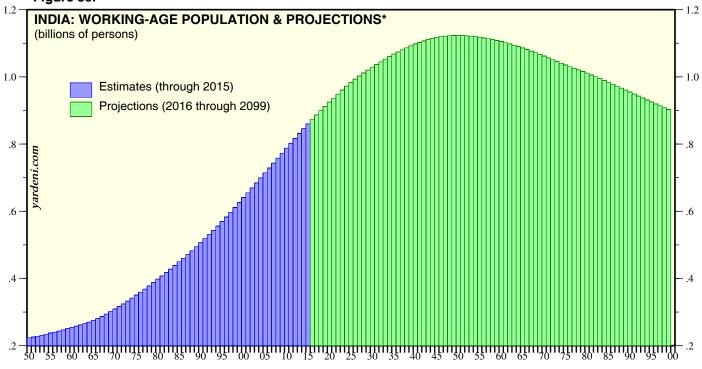
 Persons 15-64 years old. Source: United Nations.





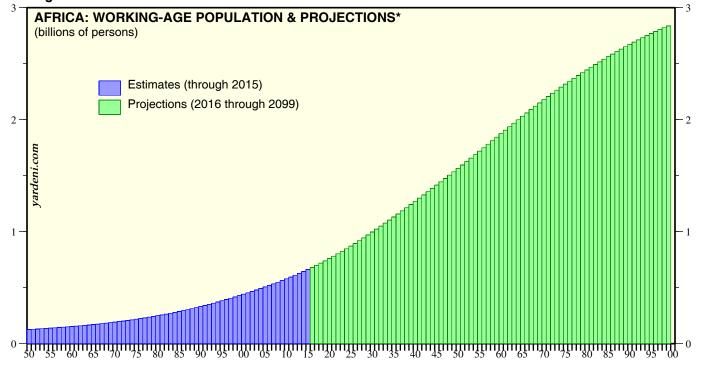
* Persons 15-64 years old. Source: United Nations.





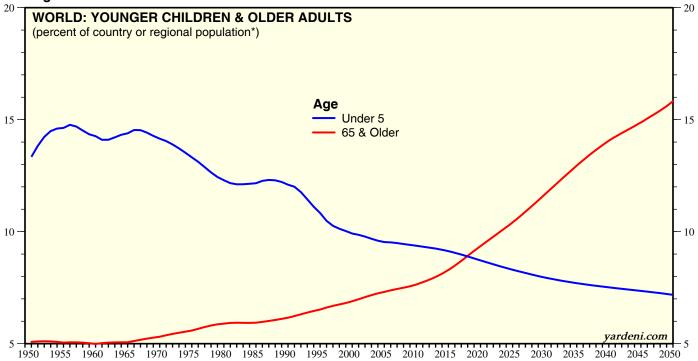
* Persons 15-64 years old. Source: United Nations.

Figure 34.



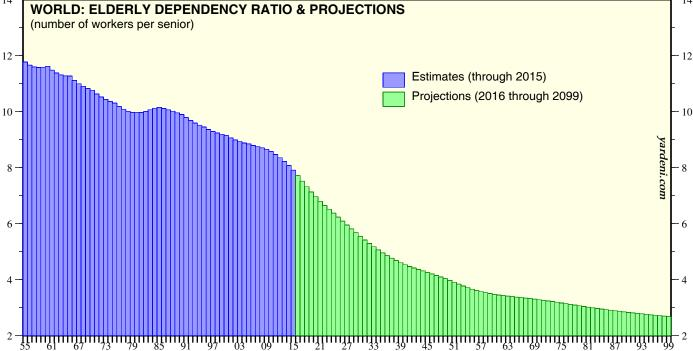
* Persons 15-64 years old. Source: United Nations.





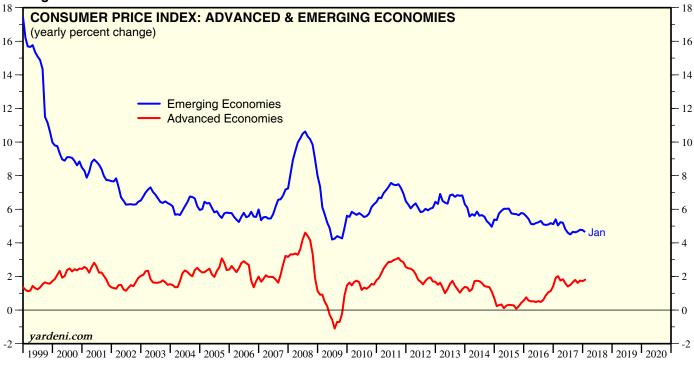
Estimates through 2015, then projections through 2050. Source: United Nations.





Source: United Nations.

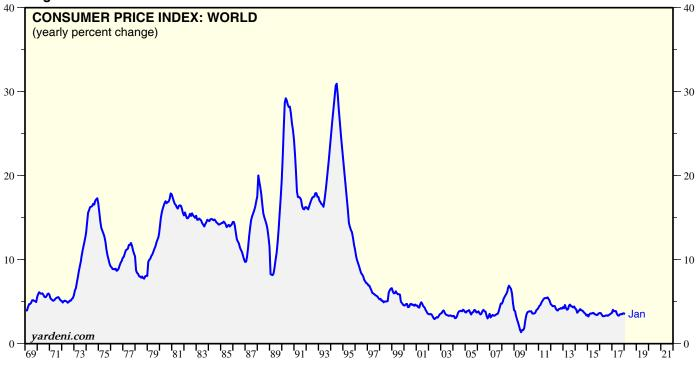


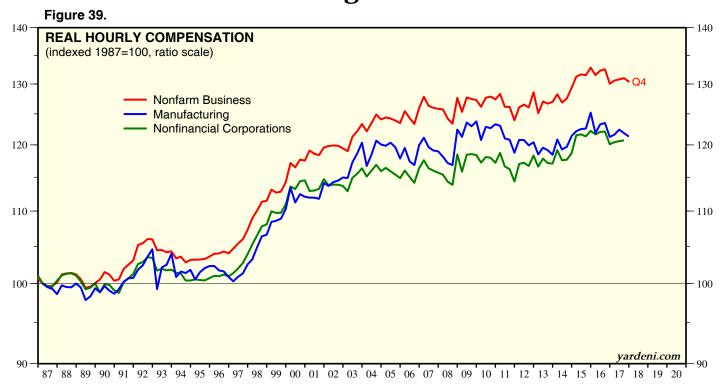


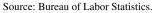
Source: IMF.

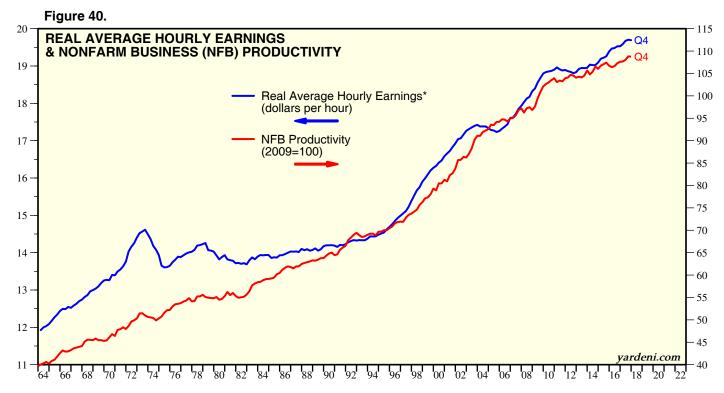


Source: IMF.

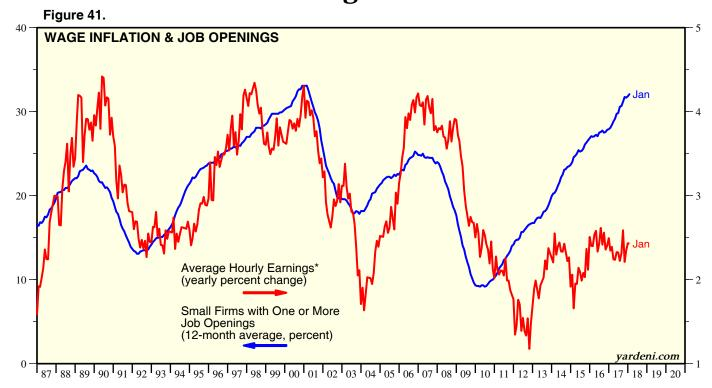








^{*} Average hourly earnings for production and nonsupervisory employees divided by nonfarm business price deflator. Source: Bureau of Labor Statistics and Bureau of Economic Analysis.



Production & nonsupervisory workers
 Source: National Federation of Independent Business and Bureau of Labor Statistics.

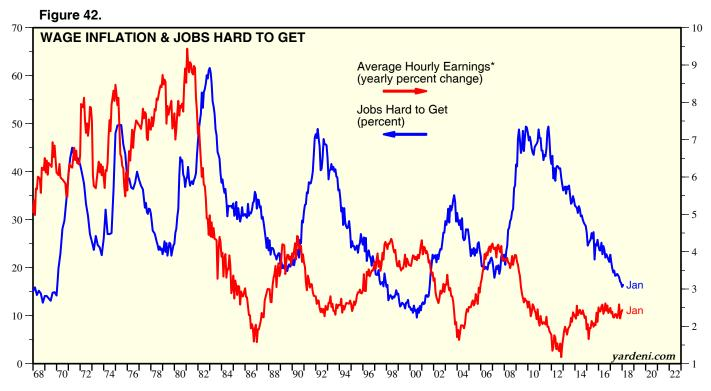
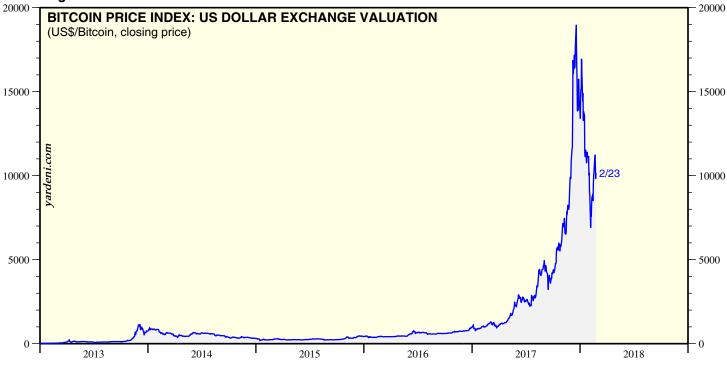
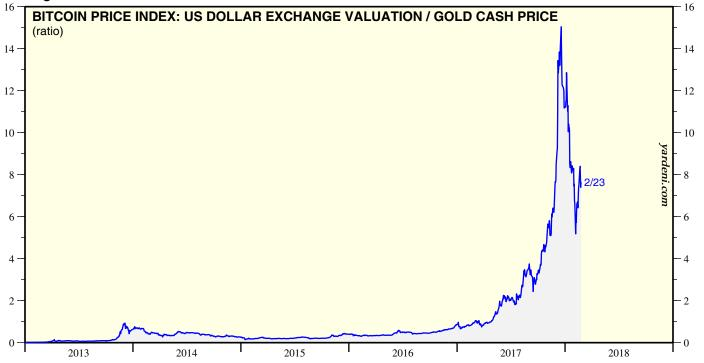


Figure 43.

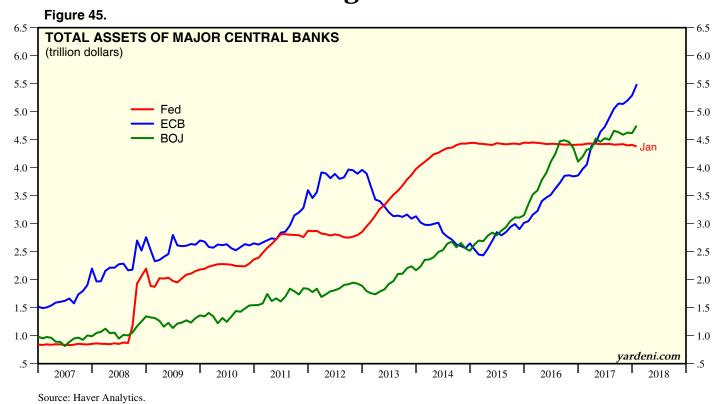


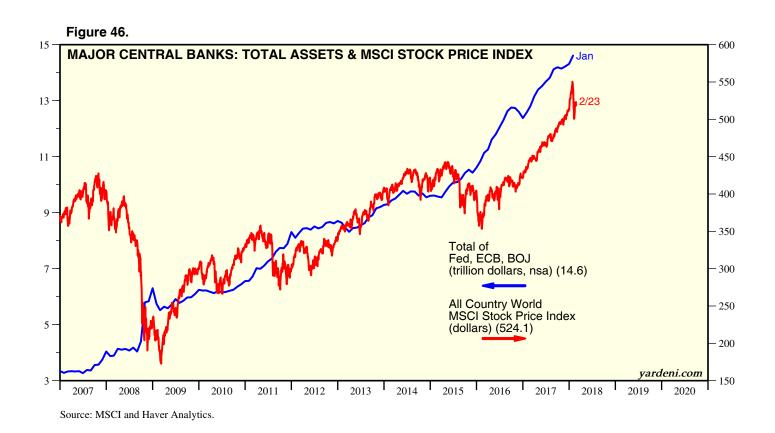
Source: CoinDesk and Haver Analytics.

Figure 44.



Source: CoinDesk and Haver Analytics.





Copyright (c) Yardeni Research, Inc. 2018. All rights reserved. The information contained herein has been obtained from sources believed to be reliable, but is not necessarily complete and its accuracy cannot be guaranteed. No representation or warranty, express or implied, is made as to the fairness, accuracy, completeness, or correctness of the information and opinions contained herein. The views and the other information provided are subject to change without notice. All reports posted on www.yardeni.com, blog.yardeni.com, and YRI's Apps for iPads and iPhones are issued without regard to the specific investment objectives, financial situation, or particular needs of any specific recipient and are not to be construed as a solicitation or an offer to buy or sell any securities or related financial instruments. Past performance is not necessarily a guide to future results. Company fundamentals and earnings may be mentioned occasionally, but should not be construed as a recommendation to buy, sell, or hold the company's stock. Predictions, forecasts, and estimates for any and all markets should not be construed as recommendations to buy, sell, or hold any security--including mutual funds, futures contracts, and exchange traded funds, or any similar instruments.

The text, images, and other materials contained or displayed on any Yardeni Research, Inc. product, service, report, email or website are proprietary to Yardeni Research, Inc. and constitute valuable intellectual property. No material from any part of www.yardeni.com, blog.yardeni.com, and YRI's Apps for iPads and iPhones may be downloaded, transmitted, broadcast, transferred, assigned, reproduced or in any other way used or otherwise disseminated in any form to any person or entity, without the explicit written consent of Yardeni Research, Inc. All unauthorized reproduction or other use of material from Yardeni Research, Inc. shall be deemed willful infringement(s) of this copyright and other proprietary and intellectual property rights, including but not limited to, rights of privacy. Yardeni Research, Inc. expressly reserves all rights in connection with its intellectual property, including without limitation the right to block the transfer of its products and services and/or to track usage thereof, through electronic tracking technology, and all other lawful means, now known or hereafter devised. Yardeni Research, Inc. reserves the right, without further notice, to pursue to the fullest extent allowed by the law any and all criminal and civil remedies for the violation of its rights.

The recipient should check any email and any attachments for the presence of viruses. Yardeni Research, Inc. accepts no liability for any damage caused by any virus transmitted by this company's emails, website, blog and Apps. Additional information available on request.